

ENVIRONMENTAL MANAGEMENT PROGRAMME (EMPr)

for

PROPOSED DEVELOPMENT OF NEW 132 KV POWER LINE AND PLAATJIES SUBSTATION AND THE EXPANSION OF THE PRINCESS-THABISO 88 KV RING LINE TO 132 KV CAPACITY IN JOHANNESBURG, GAUTENG PROVINCE.

August 2016

DEA REF NO: 14/12/16/3/3/1/1597

Compiled for:

Eskom SOC Limited P.O.Box 8610 Johannesburg 2000 Tel: (011) 711-2824

Fax: 086 604 1274

COMPILED BY:

Envirolution Consulting (Pty) Ltd PO Box 1898 Sunninghill 2157

> Tel: 0861 444 499 Fax: 0861 626 222

Email: info@envirolution.co.za

Copyright Warning -

With very few exceptions the copyright of all text and presented information is the exclusive property of Envirolution Consulting Pty Itd. It is a criminal offence to reproduce and/or use, without written consent, any information, technical procedure and/or technique contained in this document. Criminal and civil proceedings will be taken as a matter of strict routine against any person and/or institution infringing the copyright of Envirolution Consulting (Pty) Ltd Reg. No. 2001/029956/07.

TABLE OF CONTENTS

1.	INTRODUCTION AND BACKGROUND INFORMATION	6
2.	PREPERATION OF THE EMPr	8
3.	DESCRIPTION OF THE IMPACTSError! Bookmark no	t defined.
4.	APPLICABLE LEGISLATIONError! Bookmark not	defined.14
5.	PHASES OF THE PROJECT	17
6.	ROLES AND RESPOSIBILITIES	18
7.	ENVIRONMENTAL AWARENESS PROCEDURE Error! Bookmark not	defined.21
8.	ENVIRONMENTAL MANAGEMENT PROGRAMMEError! Bookmark not	defined.24
9.	CONCLUSION Error! Bookmark not	defined.70
	APPENDIX 1: INCIDENT AND ENVIRONMENTAL LOG APPENDIX 2: INCIDENT AND ENVIRONMENTAL LOG APPENDIX 3: EAP CURRICULUM VITAE	71 73 74

DEFINITIONS AND TERMINOLOGY

Alternatives: Alternatives are different means of meeting the general purpose and need of a proposed activity. Alternatives may include location or site alternatives, activity alternatives, processes or technology alternatives, temporal alternatives or the 'do nothing' alternative.

Cumulative impacts: Impacts that result from the incremental impact of the proposed activity on a common resource when added to the impacts of other past, present or reasonably foreseeable future activities (e.g. discharges of nutrients and heated water to a river that combine to cause algal bloom and subsequent loss of dissolved oxygen that is greater than the additive impacts of each pollutant). Cumulative impacts can occur from the collective impacts of individual minor actions over a period and can include both direct and indirect impacts.

Direct impacts: Impacts that are caused directly by the activity and generally occur at the same time and at the place of the activity (e.g. noise generated by blasting operations on the site of the activity). These impacts are usually associated with the construction, operation or maintenance of an activity and are generally obvious and quantifiable.

Drainage line: A drainage line is a lower category or order of watercourse that does not have a clearly defined bed or bank. It carries water only during or immediately after periods of heavy rainfall i.e. non-perennial and riparian vegetation may or may not be present

'Do nothing' alternative: The 'do nothing' alternative is the option of not undertaking the proposed activity or any of its alternatives. The 'do nothing' alternative also provides the baseline against which the impacts of other alternatives should be compared.

Ecosystem: A dynamic system of plant, animal and micro-organism communities and their non-living environment interacting as a functional unit.

Environment: the surroundings within which humans exist and that are made up of:

- i. The land, water and atmosphere of the earth;
- ii. Micro-organisms, plant and animal life;
- iii. Any part or combination of (i) and (ii) and the interrelationships among and between them; and
- iv. The physical, chemical, aesthetic and cultural properties and conditions of the foregoing that influence human health and well-being.

Environmental impact: An action or series of actions that have an effect on the environment.

Environmental impact assessment: Environmental Impact Assessment (EIA), as defined in the NEMA EIA Regulations and in relation to an application to which scoping must be applied, means the process of collecting, organising, analysing, interpreting and communicating information that is relevant to the consideration of that application.

Environmental management: Ensuring that environmental concerns are included in all stages of development, so that development is sustainable and does not exceed the carrying capacity of the environment.

Environmental management programme: A plan that organises and co-ordinates mitigation, rehabilitation and monitoring measures in order to guide the implementation of a proposal and its ongoing maintenance after implementation.

General waste: Waste which does not pose an immediate hazard or threat to health or to the environment' and includes the following waste flows: domestic waste, construction and demolition waste, business waste, insert waste.

Habitat: The place in which a species or ecological community occurs naturally.

Hazardous waste: Waste that has the potential to cause a negative threat/impact to humans and/or the environment. It includes, but is not limited to, batteries, neon lights, fluorescent lights, printer cartridges, oil, paint, paint containers, oil filters, IT equipment etc.

Indirect impacts: Indirect or induced changes that may occur as a result of the activity (e.g. the reduction of water in a stream that supply water to a reservoir that supply water to the activity). These types of impacts include all the potential impacts that do not manifest immediately when the activity is undertaken or which occur at a different place as a result of the activity.

Interested and affected party: Individuals or groups concerned with or affected by an activity and its consequences. These include the authorities, local communities, investors, work force, consumers, environmental interest groups, and the public.

Pollution: A change in the environment caused by substances (radio-active or other waves, noise, odours, dust or heat emitted from any activity, including the storage or treatment or waste or substances. place

Significant impact: An impact that by its magnitude, duration, intensity or probability of occurrence may have a notable effect on one or more aspects of the environment.

Waste: As per National Environmental Management: Waste Act means-

- a) any substance, material or object, that is unwanted, rejected, abandoned, discarded or
- b) disposed of, or that is intended or required to be discarded or disposed of, by the holder of that substance, material or object, whether or not such substance, material or object can be re-used, recycled or recovered and includes all wastes as defined in Schedule 3 to this Act; or
- c) any other substance, material or object that is not included in Schedule 3 that may be defined as a waste by the Minister by notice in the Gazette, but any waste or portion of waste, referred to in paragraphs (a) and (b), ceases to be a waste.

PROPOSED DEVELOPMENT OF NEW 132 KV POWER LINE AND PLAATJIES SUBSTATION AND THE EXPANSION OF THE PRINCESS-THABISO 88 KV RING LINE TO 132 KV CAPACITY IN JOHANNESBURG, GAUTENG PROVINCE.

AUGUST 2016

Watercourse: as per the National Water Act means -

- (a) a river or spring;
- (b) a natural channel in which water flows regularly or intermittently;
- (c) a wetland, lake or dam into which, or from which, water flows; and
- (d) any collection of water which the Minister may, by notice in the Gazette, declare to be a watercourse, and a reference to a watercourse includes, where relevant, its bed and banks. community

ACRONYMA & ABBREVIATIONS

EA Environmental Authorisation
ECO Environmental Control Officer
ELO Environmental Liaison Officer

EMPr Environmental Management Programme

GDARD Gauteng Department of Agriculture and Rural Development

1. INTRODUCTION AND BACKGROUND

Eskom Holdings (SOC) Ltd (hereafter Eskom) is submitting an application to the Department of Environmental Affairs (DEA) for the proposed development of Eskom Plaatjies new 132 kV power line and Plaatjies substation, and the rebuild of the existing Plaatjies – Thabiso – Princess 88kV line to 132kV specification. The proposed Plaatjies substation will be located within the boundaries of the City of Johannesburg Metropolitan Municipality on Portion 1 of Farm Roodepoort 237 IQ and is proposed to have a capacity of 132kV with a footprint of 150 m x 150 m (2.25 ha). The length of the new 132 kV power line to be constructed is approximately 300 m in length also located on Farm Roodepoort 237IQ Portion 1 while the existing power line to be rebuilt is approximately 8 km and will transverse on Farm Roodepoort 237IQ Portion 1, 14, 193; Vogelstruisfontein 233-IQ Portion 47; Goudrand Portion 61, Vlakfontein 238-IQ Ext 238 Portion 90, 91 and Braamfischerville Ext 7, 8 12. In addition, a 150m x 150m (2,25 hectares) footprint is required for the construction of the 132kV proposed Plaatjies substation. The project is overall situated south of the old Durban Deep Mine and transverses the northern section of Bramfischerville township within the City of Johannesburg Metropolitan Municipality, Gauteng Province

The objective of the proposed power line and substation is to strengthen the current network capacity as well as to decrease overloading on other substation networks and to improve the quality of supply in the surrounding areas. The Ruggrat and Thabiso substations are unfirm and there is insufficient backfeeding on the network. The feeders in the area are under performing outside the KPI targets. The Low Voltage networks in the surrounding areas are overloaded. The Bear back bone of the Fisher and Braam must be rebuilt. There is no N-1 on the Ruggraat MV double circuit lines. The new Plaatjies substation will deload the Thabiso substation networks. The servitude for the substation and sub-transmission needs to be acquired imperatively.

It is understood that any development can pose various risks to the environment as well as the residents or businesses in the surrounding area. These possible risks should be taken into account during the planning phase of the development. The purpose of this document is to provide management responses that will ensure that the impacts of the development are minimised. This EMPr is, therefore, a stand-alone document, which must be used on site during each phase of the development (planning, construction and operational phases).

The purpose of this EMPr is to formulate mitigating measures that should be made binding to all contractors during construction of the proposed development, as well as measures that should be implemented during the operational phase. The point of departure for this EMPr is to take a proactive route by addressing potential problems before they occur. The EMPr will also provide management responses that will ensure that the impacts of the development are minimised. This

should limit corrective measures needed during the construction and operational phases of the development. Additional mitigation will be included throughout the project's various phases as necessary. This EMPr is, therefore, a stand-alone document, which must be used on site during each phase of the development (planning, construction and operational phases).

This document should be flexible so as to allow the contractor and developer to conform to the management commitments without being prescriptive. The management commitments prove that the anticipated risks on the environment will be minimised if they are adhered to consistently. The onus set out in the EMPr rests with the developer, main contractors and subcontractors, which promotes responsibility and commitment.

Any parties responsible for transgression of the underlying management measures outlined in this document will be held responsible of non-compliances and will be dealt with accordingly.

Aims and objectives of the EMPr

The purpose of this EMPr is to provide an easily interpreted reference document that ensures that the project environmental commitments, safeguards and mitigation measures from the environmental planning documents, project approvals, and Scope of Works are implemented. It aims to minimise impacts associated with the construction phase for the construction of the 132kV Plaatjies substation, new 132 kV power line and the associated power line upgrade in Johannesburg, Gauteng and make sure the impacts on the environment are kept to a minimum. This includes ensuring that the mitigation measures described in the Basic Assessment Report (if required) are implemented, to ensure continued monitoring of the construction phase and to ensure the involvement of interested and affected parties (IA&Ps) in a meaningful way.

The objectives for the EMPr are:

- To develop, implement and maintain effective management systems for the environmental aspects of the maintenance works;
- To document details of environmental protection infrastructure and controls so that they are able to provide long term protection for the natural environment;
- To ensure compliance with relevant legislation (National, Provincial and Local), regulatory requirements and environmental documents;
- To maximise the value and outcomes of environmental monitoring activities so that the information can be applied to the planning and implementation of future projects;

 To ensure that all Environmental Management considerations are implemented during the operational and maintenance phases of the project.

The EMPr has been developed been based on the findings of the on site assessment undertaken by Envirolution and the following specialist studies undertaken during the basic assessment process of this project:

- Wetland Delineation and Functional Assessment Report undertaken by Limosella Consulting, April 2016.
- A Vegetation Assessment Report undertaken by Limosella Consulting, April 2016.
- A Fauna and Habitat Assessment Report commissioned by I. L Rautenbach et al, March 2016.
- Geotechnical Investigation undertaken by M.J. Van Der Walt Engineering Geologist cc, May 2015.
- Heritage Impact Assessment undertaken by a Heritage Consultant J van Schalkwyk (D Litt et Phil), March 2016.
- Visual Impact Assessment undertaken by I-Dot Design Studio CC trading, May 2016.

All the Environmental specifications and the procedures discussed in this document were also developed in accordance with the relevant legislation applicable to the development.

2. PREPARATION OF THE ENVIRONMENTAL MANAGEMENT PROGRAMME (EMPr)

This draft Environmental Management Programme was compiled by:

Company Name: Envirolution Consulting (Pty) Ltd

Contact person: Mr Thabang Sekele

Physical Address: 223 Columbine Avenue, Mondeor Postal Address: P.O Box 1898, Sunninghill, 2157

Telephone Number: (0861) 44 44 99

Fax Number: (0861) 62 62 22

E-mail: thabang@envirolution.co.za

Expertise of Environmental Practitioner that prepared the EMPr

Mr. Thabang Sekele forms part of the project team and acts as the Project Co-ordinator for all phases of the project. Thabang holds a Bachelor's degree in Environmental Management in which he majored in Geography. He is an Environmental Professional with good exposure to the Environmental Management field. Thabang's key focus is on strategic environmental assessment and advice; management and co-ordination of environmental projects, which includes integration of environmental studies and environmental processes into larger engineering-based projects and ensuring compliance to legislation and guidelines; environmental auditing and compliance reporting; the identification of environmental management solution and mitigation/risk minimising measures; environmental auditing, monitoring and reporting compliance. Thabang has been an Environmental Control Officer for various projects entailing Environmental Authorisations in Gauteng, Mpumalanga and Free State provinces of South Africa. Thabang is currently a Project Manager and Environmental Professional at Envirolution Consulting.

3. DESCRIPTION OF THE IMPACTS

The proposed substation and power line construction and expansion will have potential vegetation, wetland, fauna, avifauna and visual impacts. In terms of vegetation impacts the most significant impact of the powerline and substation development is expected to occur during the construction phase. While the excavation of soil for the base of pylons would remove vegetation, the vegetation could be rehabilitated and transformed areas could be re-vegetated with indigenous species that will improve the current degraded state of the area. If remedial measures and monitoring is properly employed, the vegetation that will be disturbed during construction could rehabilitate well over time, and long term impacts on vegetation could thus be minimal.

The power line expansion route has more potential impacts on the adjacent watercourse. The activities associated with expansion the power line infrastructure will affect hydrology, habitat and soils of wetlands as well as their associated buffer zone. The most important impact is the removal of vegetation and compaction of soil around the pylon footprint as well as along the servitude. If not remediated, these impacts can result in erosion and subsequent sedimentation of watercourses.

Due to the nature of the development, little of the existing natural habitat will be destroyed. Heavy motor vehicle usage over the study site and adjacent land will expose the soils on the site to erosion and compaction. It is predicted that can be ameliorated. There is no particular Red flagged area at the site. No loss of ecosystem function is anticipated.

Visually, the observers of the study area are of a high sensitivity but the visual resource has a low sensitivity due to its derelict and disturbed character. The observers that will be negatively influenced by the substation and power line are residents within 1 km distance from the projects components. They are considered to be within a zone of maximum exposure and will experience high levels of maximum visual exposure and will experience high levels of exposure and will experience high levels of intrusion due to their proximity. The impacts during construction will be temporary and cam be mitigated to lower the visual intrusion levels. During the operational phase, an increased dominance of electrical infrastructure will be experienced due to the presence of a new 150 m x 150 m substation.

Figure 1 indicates the wetland sensitivity and the buffer zones in relation to the proposed development that were delineated by the wetland specialist. Although a buffer zone is indicated on the delineation (as per GDARD requirements) it falls into the alignment of linje to be rebuilt, however it must be ensured that pylons are not placed inside the 32 m buffer.

Other potential impacts that may occur during the construction may include soil erosion during the clearing of the existing vegetation, noise, dust and traffic from construction equipment and vehicles. Waste management issues such as littering which can also cause visual nuisance. Local security is also likely to be comprised during the construction phase by the presence of workers on site.

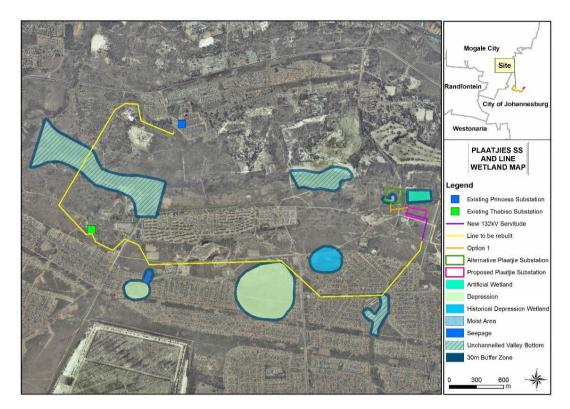


Figure 1: Wetland sensitivity area delineated together with associated buffer zones (Limosella Consulting, April 2016)

In **Figure 2** portions of the line rebuild transverse over areas categorised as Important and Ecological Support Areas to reach conservation targets. As per the lookup function of the C-plan, the area is seemingly important due to habitat of a threatened mammal species and primary vegetation. It must be noted that the fauna assessment did not record any presence of threatened mammals in the study area.

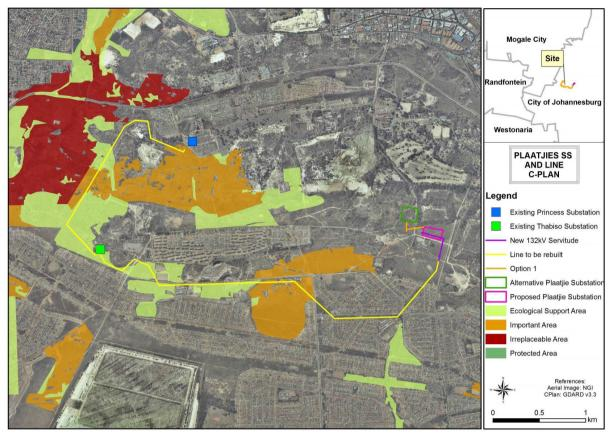


Figure 2: Gauteng Conservation Plan indicating a CBA (Important) & ESA areas along the Plaatjes development.

Figure 3 indicates four vegetation groups were present along the power lines and substation locality. The four vegetation groups were classified by the vegetation specialist as the following:

- Transformed (powerline routes and Alternative Plaatjies substation);
- Disturbed and degraded grasslands (powerline routes and Plaatjies substation);
- Remnant grassland (powerline routes and Proposed Plaatjies substation) and
- Disturbed moist grassland (Alternative Plaatjies substation)

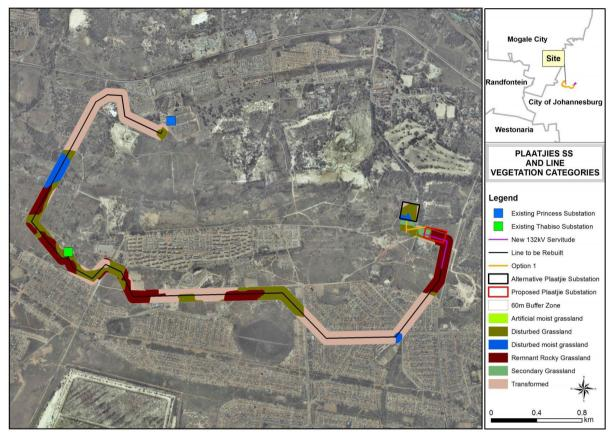


Figure 3: Vegetation groups observed along the proposed power line routes and on and around the Plaatjes development.

In terms of the fauna assessment, overall, none of the habitats on site can be considered as of more than Low to Moderate impact for this development, with only the watercourse rating a High impact. No threatened vertebrate species are expected to be impacted by this development but, even so, suggestions for mitigation and improved habitat management are included.

No threatened bird species are expected to be regular residents or frequent visitors. For the national bird atlas projects, the site falls within SABAP1's 2627BB (Roodepoort) quarter-degree grid cell (QDGC) and in SABAP2's 2610_2750 pentad (Harrison et al. 1997, www.sabap2.org.za). Out of the 335-323 bird species recorded respectively during the SABAP2 and SABAP1 national bird atlas projects for this QDGC, only 180 are expected to occur on and around the study site in its present form (Table 3). Eighty-seven species (48%) are expected to have a high probability of occurrence, with 58 (32%) a medium probability and 35 (19%) a low probability. Of those expected, 37 (21%) of species were recorded during the site visit (34 of high, three of medium and none of low probability).

The heritage and cultural assessment found that no sites, features or objects of cultural significance are known to exist in the study area, there would be no impact as a result of the proposed development.

Other potential impacts that may occur during the construction may include soil erosion during the clearing of the existing vegetation, noise, dust and traffic from construction equipment and vehicles. Waste management issues such as littering which can also cause visual nuisance. Local security is also likely to be comprised during the construction phase by the presence of workers on site. It thus of utmost importance that the mitigation measures proposed in this EMPr be adopted and be monitored by an independent person throughout the construction phase.

4. APPLICABLE LEGISLATION

Several laws and regulations apply to the protection of the environment and contain environmental principles and standards that need to be applied and permits and licences that need to be obtained. This EMPr will be subject to regulatory control under a range of State, Provincial and Local regulations. Such legislation largely embraces pollution prevention, resource use and conservation, and socio cultural (heritage) protection. This chapter reviews legislation pertaining to the proposed development of Eskom Plaatjies new 132 kV power line and Plaatjies substation, and the expansion of the existing Plaatjies – Thabiso – Princess 88kV line to 132kV specification.

According to Section 2 (1, 2 & 3) of the National Environmental Management Act No. 107 of 1998 (NEMA), all organs of state have to apply certain principles set out in NEMA when taking decisions that may significantly affect the environment. The key principles of this Act include that all "actions" that they approve must be economically, socially and environmentally sustainable. It further states that "people and their needs" must be at the forefront of "its concern" and their interests must be served equitably. The intent of this EMPr is to ensure that the developer conducts all its activities related to the construction and maintenance of this erosion protection measure in accordance with the provisions of the NEMA, and has taken into account the provisions of the Constitution and the principles of Integrated Environmental Management.

Key environmental legislations that are applicable to the project are described below:

4.1 The Constitution of the Republic of South Africa, 1996 (Act 108 of 1996)

The Constitution is the most important piece of legislation that provides a framework for environmental management in South Africa. There are various sections that have implications for

environmental management, hence for sustainable development. The Bill of Rights is fundamental to the Constitution of South Africa and in, section 24 of the Act. Other sections in the Constitution that are of importance are section 32 which deals with the right of access to information; section 33 which provides for just administrative action; section 38 which deals with the extended *locus standi* provisions.

Section 24 therefore places a duty on all spheres of government to take reasonable steps, including to make laws, prevent pollution, promote conservation and ensure sustainable development.

While no permitting or licensing requirements arise from this legislation. However, this Act will find application during the construction phase of the project in proper management of the environment. An EMP has been compiled for this purpose, to ensure that the environment is protected throughout the phases of the development.

4.2 National Environmental Management Act, 1998 (Act No. 107 of 1998) (as amended)

The National Environmental Management Act (Act 107 of 1998) generally known as "NEMA" is South Africa's overarching framework for environmental legislation. The NEMA Act sets out the principles of Integrated Environmental Management (IEM). NEMA aims to promote sustainable development, with wide-ranging implications for national, provincial, and local government. Included amongst the key principles is that all development must be environmentally, economically and socially sustainable and that environmental management must place people and their needs at the forefront, and equitably serve their physical, developmental, psychological, cultural and social interest. Section 24 provides for the prohibition, restriction and control of activities which are likely to have a detrimental effect on the environment. While Section 28 of NEMA creates a general duty of care on every person, and "person" is very widely defined, to take reasonable measures to prevent significant pollution or degradation of the environment from occurring, continuing or recurring, or, in so far as such harm to the environment is authorised by law or cannot reasonably be avoided or stopped, to minimise and rectify such pollution or degradation of the environment.

In terms of Section 19, the project proponent must ensure that reasonable measures are taken throughout the life cycle of this project to prevent significant pollution or degradation of the environment from occurring, continuing or recurring, or, in so far as such harm to the environment is authorised by law or cannot reasonably be avoided or stopped, to minimise and rectify such pollution or degradation of the environment

4.3 National Environmental Management: Biodiversity Act 2004 (Act 10 of 2004)

Provides management and conservation of South Africa's biodiversity within the framework of the National Environmental Management Act107 of 1998; the protection of species and ecosystems that warrant national protection and the sustainable use of indigenous biological resources.

4.4 The National Environmental Management Waste Act 2008 (Act 59 of 2008)

The National Environmental Management Waste Act (NEMWA) reforms the law regulating waste management in order to protect health and the environment providing reasonable measures for the prevention of pollution and ecological degradation and for securing ecologically sustainable development; to provide for institutional arrangements and planning matters; to provide for national norms and standards for regulating the management of waste by all spheres of government; to provide for specific waste management measures; to provide for licensing and control of waste management activities; to provide for the remediation of contaminated land; to provide for the national waste information system; to provide for compliance and enforcement; and to provide for matters connected therewith.

4.5 The Occupational Health and Safety Act 1993 (No 85 of 1993)

The Occupational Health and Safety Act makes provision in regulation Section 8 for the general duties of employers to their employees. Section 9 of the Regulations makes provision for general duties of employers and self employed persons to persons other than their employees.

While no permitting or licensing requirements arise from this legislation, this Act will find application during the construction phase of the project. Healthy and safety precautions measures must be put in place for the construction crew and the general public

4.6 The National Environmental Management: Air Quality Act 2004 (No 39 of 2004)

National Environmental Management: Air Quality Act (NEM:AQA) which provides for the control of dust, noise and offensive odours.

While no permitting or licensing requirements arise from this legislation, this Act will find application during the demolition phase of the project. Dust control regulations promulgated in November 2013 may require the implementation of a dust management plan.

4.7 The National Environmental Management: Water Act, 1998 (Act No. 36 of 1998)

The National Water Act aims to provide management of the national water resources to achieve sustainable use of water for the benefit of all water users. This requires that the quality of water

resources is protected as well as integrated management of water resources with the delegation of powers to institutions at the regional or catchment level. The purpose of the Act is to ensure that the nation's water resources are protected, used, developed, conserved, managed and controlled.

Of specific importance to this application is Section 19 of the National Water Act, 1998 (Act No. 36 of 1998), which states that an owner of land, a person in control of land or a person who occupies or uses the land which thereby causes, has caused or is likely to cause pollution of a water resource must take all reasonable measures to prevent any such pollution from occurring, continuing or recurring and must therefore comply with any prescribed waste standard or management practices. Section 20 outlines the control of emergency incidents.

For the purpose of this project a Water Use Licence is required in terms of Section 21 (c) impeding or diverting the flow of water in a watercourse and (i) altering the bed, banks, course or characteristics of a watercourse.

5. PHASES OF THE PROJECT

The point of departure for this EMPr is to take a pro-active route by addressing potential problems before they occur. This should limit corrective measures needed during the construction and operational phases of the development. Additional mitigation will be included throughout the project's various phases, as required and if necessary.

The EMPr deals with the following phases as detailed below:

5.1. The Planning and Design Phase

The EMPr offers an ideal opportunity to incorporate pro-active environmental management measures with the goal of attaining sustainable development.

Pro-active environmental measures minimize the chance of impacts taking place during the construction and operational phase. There is still the chance of accidental impacts taking place; however, through the incorporation of contingency plans (e.g. this EMPr) during the planning phase, the necessary corrective action can be taken to further limit potential impacts.

5.2. The Construction Phase

The bulk of the impacts during this phase will have immediate effect (e.g. noise-, dust- and water pollution). If the site is monitored on a continual basis during the construction phase, it is possible to identify these impacts as they occur. These impacts will then be mitigated through

the contingency plans identified in the planning phase, together with a commitment to sound environmental management from the developer.

5.3. Rehabilitation Phase

This phase will involve restoring the land impacted during the construction phase back to its original state. This process will mainly on rectifying the negative impacts that have been caused during construction by the removing pollution or contaminants and other dangerous substances from groundwater, sediment, or surface water and improvement of the soil.

5.4. The Operational Phase

By taking pro-active measures during the planning and construction phases, potential environmental impacts emanating during the operational phase will be minimised. This, in turn, will minimise the risk and reduce the monitoring effort, but it does not make monitoring obsolete.

6. ROLES AND RESPONSIBILITIES

The implementation of this EMPr requires the involvement of several stakeholders, each fulfilling a different but vital role to ensure sound environmental management during the construction phase. The stakeholders are discussed below.

6.1. Developer

The developer remains ultimately responsible for ensuring that the development is implemented according to the requirements of the EMPr. Although the developer appoints specific role players to perform functions on his/her behalf, this responsibility is delegated. The developer is responsible for ensuring that sufficient resources (time, financial, human, equipment, etc.) are available to the other role players (e.g. the ECO, ELO and contractor) to efficiently perform their tasks in terms of the EMPr. The developer is liable for restoring the environment in the event of negligence leading to damage to the environment.

The developer must ensure that the EMPr is included in the tender documentation so that the contractor who is appointed is bound to the conditions of the EMPr.

The developer must appoint an independent Environmental Control Officer (ECO) during the construction phase to oversee all the environmental aspects relating to the development.

6.2. Contractor

The contractor, as the developer's agent on site, is bound to the EMPr conditions through his/her contract with the developer, and is responsible for ensuring that he adheres to all the conditions of the EMPr. The contractor must thoroughly familiarise him/herself with the EMPr requirements before construction begins and must request clarification on any aspect of these documents, should they be unclear. The contractor must ensure that he/she has provided sufficient budget for complying with all EMPr conditions at the tender stage.

The contractor must comply with all orders (whether verbal or written) given by the ECO, project manager or site engineer in terms of the EMPr.

6.3 The Environmental Control Officer (ECO)

The Environmental Control Officer (ECO) is appointed by the developer as an independent monitor of the implementation of the EMPr. He/she must form part of the project team and be involved in all aspects of project planning that can influence environmental conditions on the site. The ECO must attend relevant project meetings, conduct inspections to assess compliance with the EMPr and be responsible for providing feedback on potential environmental problems associated with the development. In addition, the ECO is responsible for:

- Assisting in ensuring that the necessary environmental authorisations and permits have been obtained prior to construction commencing.
- Reviewing the Contractor's construction Method Statements.
- Monthly site inspections of all construction areas with regard to compliance with the EMPr.
- Monitoring and verifying adherence to the EMPr, the EA and approved Method Statements at all times.
- Monitoring and verifying that environmental impacts are kept to a minimum.
- Taking appropriate action if the specifications are not followed.
- Monitoring the undertaking by the Contractor of environmental awareness training for all new personnel coming onto site.
- Advising on the removal of person(s) and/or equipment not complying with the specifications.
- Auditing the implementation of the EMPr and compliance with the EA on a monthly basis.
- Compiling a final audit report regarding the EMPr and its implementation during the
 construction period after completion of the contract and submitting this report to the
 Employer and the authorising authority.

The ECO has the right to enter the site and do monitoring and auditing at any time, subject to compliance with health and safety requirements applicable to the site (e.g. wearing of safety boots and protective head gear).

(a) Liaison with Authorities

The ECO will be responsible for liaising with the Gauteng Department of Agriculture and Rural Development (GDARD). The ECO must submit monthly environmental audit reports to the authorities. These audit reports must contain information on the contractor and developer's levels of compliance with the EMPr. The audit report must also include a description of the general state of the site, with specific reference to sensitive areas and areas of non-conformance. The ECO must indicate suggested corrective action measures to eliminate the cause of the non-conformance incidents. In order to keep a record of any impacts, an Environmental Log Sheet (refer to Appendix 1) is to be kept on a continual basis.

(b) Liaison with Contractors

The ECO is responsible for informing the contractors of any decisions that are taken concerning environmental management during the construction phase. This would also include informing the contractors of the necessary corrective actions to be taken.

6.4 Project Engineer (PE)

The Project Engineer (PE) will be appointed by the 'Consultant' and will be required to oversee the construction programme and construction activities performed by the Contractor. The RE is expected to liaise with the Contractor and ECO on environmental matters, as well as any pertinent engineering matters where these may have environmental consequences. He/she will oversee the general compliance of the Contractor with the EMPr and other pertinent site specifications. The RE will also be required to be familiar with the EMPr specifications and further monitor the Contractor's compliance with the Environmental Specifications on a daily basis, through the Site Diary, and enforce compliance.

6.5 Environmental Liaison Officer (ELO)

The contractor must appoint an Environmental Liaison Officer (ELO) to assist with day-to-day monitoring of the construction activities. Any issues raised by the ECO will be routed to the ELO for the contractors' attention. The ELO shall be permanently on site during the construction phase to oversee the Contractor's internal compliance with the EMPr requirements and

ensuring that the environmental specifications are adhered to. The ELO should ideally also be a senior and respected member of the construction crew.

The ELO will be responsible for keeping detailed records of all site activities that may pertain to the environment and include all these aspects in an environmental register. This register must be presented at each EMC meeting and be made available to the ECO during his/her monthly audits. In addition to the environmental register the ELO must keep a register of complaints from any community members on environmental issues. Finally, the ELO will be required to keep a record of all on-site environmentally related incidents and how these incidents were dealt with. Past experience has revealed that, ELO's that can relate to the work force are the most effective for information transfer and ensuring compliance with the EMPr.

7. ENVIRONMENTAL AWARENESS PROCEDURE

OBJECTIVE: Ensure all construction and operation personnel have the appropriate level of environmental awareness and competence to ensure continued environmental due diligence and on-going minimisation of environmental harm (Environmental Awareness Plan)

To achieve effective environmental management, it is important that Contractors and site employees are aware of the responsibilities in terms of the relevant environmental legislation and the contents of this EMPr. The developer is responsible for informing its employees and contractors (transportation contractor) of their environmental obligations in terms of the environmental specifications, and for ensuring that employees are adequately experienced and properly trained in order to execute the works in a manner that will minimise environmental impacts. The developer's obligations in this regard include the following:

- Employees must have a basic understanding of the key environmental features of the site and its surrounding environment.
- Ensuring that a copy of the EMPr is readily available on-site, and that all site staff are
 aware of the location and have access to the document. Employees must be familiar
 with the requirements of the EMPr and the environmental specifications as they apply
 to the operation of the facility.

- Ensuring that, prior to commencing any new site works, all employees have attended an Environmental Awareness Training course. The course must provide the site staff with an appreciation of the project's environmental requirements, and how they are to be implemented.
- Awareness of any other environmental matters, which are deemed to be necessary by the Environmental Control Officer.
- Ensuring that appropriate communication tools are used to outline the environmental "do's" and "don'ts" (as per the environmental awareness training course) to employees.
- Records must be kept of those that have completed the relevant training.
- Refresher sessions must be held to ensure the operating staffs are aware of their environmental obligations.

Therefore, prior to the commencement of construction activities on site and before any person commences with work on site thereafter, adequate environmental awareness and responsibility are to be appropriately presented to all staff present onsite, clearly describing their obligations towards environmental controls and methodologies in terms of this EMPr. This training and awareness will be achieved in the following ways:

6.1 Environmental Awareness Training

Environmental Awareness Training must be undertaken by the Contractor and must take the form of an on-site talk and demonstration by the Contractor before the commencement of construction activities on site. A record of attendance of this training must be maintained by the Contractor on site.

6.2 Induction Training

Environmental induction training must be presented to all persons who are to work on the site – be it for short or long durations.

This induction training should be undertaken by the Contractor and should include discussing the Eskom's environmental policy and values, the function of the EMPr and the importance and

reasons for compliance to these. The induction training must highlight overall do's and don'ts on site and clarify the repercussions of not complying with these. The reporting procedure must be explained during the induction as well. Opportunity for questions and clarifications must form part of this training. A record of attendance of this training must be maintained by the Contractor on site.

6.3 Toolbox Talks

Toolbox talks should be held on a scheduled and regular basis (at least once a month) where the Contractor and all employees on site hold talks relating to environmental practices and safety awareness on site. These talks should also include discussions on possible common incidents occurring on site and the prevention of reoccurrence thereof. Records of attendance and the awareness talk subject must be kept on file.

8. ENVIRONMENTAL MANAGEMENT PROGRAM (EMPr)

The following table forms the core of this EMPr for the construction and operational phases of the development. This table should be used as a checklist on site, especially during the construction phase. Compliance with this EMPr must be audited monthly during the construction phase and once immediately following completion of construction. This must be followed up with annual audits for a period of two years during the operational phase.

Table 1: Planning and Design Phase: Environmental Management Programme for the proposed project

Activity / issue	Action required	Responsible party	Frequency
	The Developer must appoint an independent Environmental Control Officer (ECO) who must monitor the contractor's compliance with the EMPr.	Developer	Once-Off
	The developer must provide the ECO and contractor with a copy of the EMPr.	Developer	Once-Off
Appointment and	The priority of the ECO is to maintain the integrity of the development conditions outlined in the EMPr.	ECO	Continuous
Duties of ECO	The ECO must form part of the project management team and attend all project meetings.	ECO	Continuous
	The contractor must ensure that the construction crew attend an environmental briefing and training session presented by the ECO prior to commencing activities on site.	ECO, Contractor	Once-Off
	Report on environmental compliance at the monthly site meetings	ECO, ELO	As necessary
Appointment and Duties of ELO	The contractor must appoint an Environmental Liaison Officer (ELO). This person will be required to monitor the situation with a direct hands-on approach, and ensure compliance and co-operation of all personnel. He should be fluent in the languages of the employees.	Contractor	Once-Off

EMPr	This EMPr must be made binding to the main contractor as well as individual contractors and should be included in tender documentation for the construction contract.	Developer, ECO	Once-Off
	All Contractor teams involved in construction work are to be required to undergo some form of environmental induction on their obligations towards environmental controls and methodologies in terms of this EMP, prior to commencing of the works.	Developer, ECO	Once-Off
	The Contractor shall ensure that all site personnel have a basic level of environmental awareness training. Topics covered should include;	Contractor	Continuous
	What is meant by "Environment"		
	Why the environment needs to be protected and conserved		
Training for Site Personnel	How construction activities can impact on the environment		
Personnei	What can be done to mitigate against such impacts		
	Awareness of emergency and spills response provisions		
	Social responsibility during construction of the fire station		
	- It is the Contractor's responsibility to provide the site foreman with environmental		
	training and to ensure that the foreman has sufficient understanding to pass this		
	information onto the construction staff. - Training should be provided to the staff members in the use of the appropriate fire-		
	fighting equipment. Translators are to be used where necessary.		

	trained and sensitised to any potential hazards associated with their tasks. The Contractor must monitor the performance of construction workers to ensure that the points relayed during their introduction have been properly understood and are		
	Environmental inductions may take the form of onsite talks and demonstrations by the Contractor and the ECO. Induction report will be signed by the Contractor as well as the Employee undergoing Induction, and records kept for auditing purposes and copies given to the ECO for filing. The education / awareness programme should be aimed at all levels of management and staff within the Contractor's team, and particularly labour drawn from surrounding communities	ELO, ECO, Contractor	Continuous
	It is recommended that photographs are taken of the site prior to, during and immediately after construction as a visual reference. These photographs should be stored with related documents and other records related to this EMP.	Developer, Contractor	As necessary
Record Keeping	All specialists reports (Vegetation, Wetland Delineation, Fauna, Geotechnical, Socio-economic, Heritage Impact Assessment must be kept on site.	Developer, Contractor	Continuous
	The Contractor shall ensure that all pertinent permits, certificates and permissions have been obtained prior to any activities commencing on site and ensure that they are strictly enforced / adhered to. This includes, for example, updating the Department of	Contractor, Developer	Continuous

	Water Affairs and Sanitation (DWS) Water Use licence and other monitoring programs.		
	All records related to the implementation of this management plan (e.g. site instruction book, ECO reports, induction records, method statements, must be kept together in an office where it is safe and can be retrieved easily.	Developer, Contractor, ELO	As necessary
	All relevant records should be kept for a minimum of two years after construction and should at any time be available for scrutiny by any relevant authorities or stakeholder.	Developer, Contractor	As necessary
Layout Plan	 The Environmental sensitivity maps compiled during the Basic Assessment and present in the vegetation specialist report should be used as a decision tool to guide the final layout design of the proposed development. The extent of the construction sites and access roads should be demarcated on site layout plans and should be restricted to disturbed areas or those identified with low conservation importance. Therefore, no construction personnel or vehicle may leave the demarcated area except those authorised to do so. Those areas surrounding the construction site that are not part of the demarcated development area should be considered as "no-go" areas for employees, machinery or even visitors; 	Developer, Contractor	Once - off
Environmental Protection Plan	Within 21 days of the Commencement Date, the Site Contractor shall prepare and submit to the Project Manager for approval in consultation with the ECO an Environmental Protection Plan. The Plan shall cover all environmental protection works and shall also include descriptions of environmental safeguards and emergency	Developer, ECO,	Once - off

procedures.	Contractor	
The Discontinuity of the administrative etwerters and the education	0	0
The Plan shall include a description of the administrative structure and lines of communication which shall be established between the Contractor's and his subcontractors' workforce for the implementation of environmental protection procedures. Details of the expertise available for the implementation of environmental protection procedures must also be provided.	Contractor, PE, ECO	Once off
In addition this plan must have a site layout plan and showing the final positions and extent of all permanent and temporary site structures and infrastructure, including:	Contractor, PE, ECO	Once off
• Buildings		
Contractors' camp		
Roads and access routes		
Gates and fences.		
 Essential services (permanent and temporary water, electricity and sewage) 		
 Rubble and waste rock storage and disposal sites. 		
Site toilets and ablutions.		
Firebreaks.		
Excavations and trenches.		
Topsoil stockpiles.		
Spoil areas.		

	Construction materials stores.		
	Vehicle and equipment stores.		
	 Sensitive and No go areas & applicable buffers. This must include all areas of Environmental sensitivity (natural environment, sensitive habitats wetland areas and protected species) 		
	All temporary and permanent water management structures including bunds and sumps		
	The Contractor shall ensure that existing services (e.g. roads, pipelines, power lines and telephone services) are not damaged or disrupted unless required by the contract and with the permission of the RE.	Contractor, PE, ECO	Continuous
Existing Services and Infrastructure	The Contractor shall be responsible for the repair and reinstatement of any existing infrastructure that is damaged or services which are interrupted.	Contractor	As necessary
imastructure	Such repair or reinstatement will be to the Contractor's cost and shall receive top priority over all other activities.	Contractor	Continuous
	A time limit for the repairs may be stipulated by the RE in consultation with the Contractor.	Contractor, PE, ECO	Continuous
Emergency Preparedness	If chemicals in sufficient quantity and toxicity have the potential to be released on the construction sites, emergency contingency plans should be prepared as safety measures (Bunded areas). These safety measures should be communicated to the relevant	Contractor, ELO	Once - Off

personnel on the construction site. All hazardous installations require a Risk Assessment in terms of the Occupational Health and Safety Act, (Act No.85 of 1993) for construction sites.		
The Contractor shall submit written Method Statements to the RE for the activities identified by the RE or ECO. Activities that will require method statements include: • Logistics for the Environmental Awareness Training Course • Location and Layout of Construction camp • Construction procedures • Cement and concrete batching • Solid and Hazardous Waste Management • Drainage and Storm water planning • Dust Control • Stockpiling area • Vegetation removal • Materials and equipment to be used • Getting the equipment to and from the site • How the equipment material will be moved while on site • How and where material will be stored • The containment (or action to be taken if containment is not possible) of leaks	Contractor	As necessary

Method Statements	or spills of any liquid or material that may occur	
	Timing and location of activities	
	Compliance/non compliance with Specifications	
	Site camp establishment	
	Concrete pre-cast and batching operation	
	Emergency procedures	
	Materials, equipment and staffing requirements	
	Transporting the materials and/or equipment to, from and	
	within the site	
	Stockpiling of rubble	
	General and Hazardous waste management on site	
	The storage provisions for the materials and/or equipment	
	The proposed construction procedure designed to implement the relevant Environmental Specifications	
Mathad Otatanianta	Other information deemed necessary by the RE and/or	
Method Statements	ECO.	
	Method Statements shall be submitted at least ten working days prior to the proposed commencement of work on an activity to allow the RE (and/or ECO) time to study and approve the method statement.	

	Contractor shall not commence work on that activity until such time as the Method	Contractor,	
	Statement has been approved in writing by the RE contract.	PE, ECO	Continuous
	The Contractor shall carry out the activities in accordance with the approved Method Statement.	Contractor, PE. ECO	Continuous
	Under certain circumstances, the RE may require changes to an approved Method Statement. In such cases the proposed changes must be agreed upon in writing between the Contractor and the RE, and appropriate records retained.	Contractor, PE	Continuous
	Approved Method Statements shall be readily available on the site and shall be communicated to all relevant personnel. Approval of the Method Statement shall not absolve the Contractor from any of his obligations or responsibilities in terms of the EMPr specifications.	Contractor, Developer	Continuous
	The contractor shall establish his construction camp, office/s and any other infrastructure as per the agreed site layout plan in a manner that does not adversely affect the environment.	Contractor, ECO	Once-Off
Site Establishment	The contractor shall submit a method statement for site clearance for approval by the RE in consultation with the ECO. Site establishment shall take place in an orderly manner and all required amenities shall be installed at Camp site before the main workforce move onto site.	PE, Contractor, ECO	Once-Off
	Designate access roads during the planning phase allowing only wetland crossing at	Contractor, ECO	Once-off

designated points		
The Construction camp shall have the necessary ablution facilities with chemical toilets at commencement of construction activities to the satisfaction of the Project Manager. The Contractor shall inform all site staff to make use of supplied ablution facilities and under no circumstances shall indiscriminate sanitary activities be allowed other than in supplied facilities.	Contractor, ECO	Continuous
Safe drinking water for human consumption shall be available at the site offices and at other convenient locations on site. All water used on site must be taken from a legal source and comply with the recognised standards for potable and other uses.	Contractor, ECO	Continuous
No fires on site will be allowed. Activities which may pose a risk of fire must be identified and suitable measures must be put in place to prevent any possible damage by fire. Contractors must inform the staff of the risk of fires and fire prevention and emergency procedures in the event of a fire. Fire fighting equipment shall be supplied by the Contractor at suitable locations	Contractor, ECO	Continuous
The construction camp must preferably be positioned where it will not visually impact on adjacent landowners and should not be located in an environmentally sensitive area	Contractor, ECO	Once off
All sensitive areas, heritage (if encountered), wetland, drainage lines, should be demarcated and fenced off before development commences. These areas should be treated as "no go" areas.	Contractor, ECO, ELO	Continuous
Invasive alien plant species should be treated in an appropriate manner.	ELO and	Continuous

	Contractor	
Alien plant eradication and follow-up control activities prior to construction, to prevent	ELO and	Continuous
spread into disturbed soils, as well as follow-up control during construction.	Contractor	

Table 2: Pre - Construction Phase: Environmental Management Programme for the proposed project

Activity / issue	Action required	Responsible party	Frequency
Vegetation Impacts	Make use of existing roads in such a way as to minimise impact on the wetland	ELO and Contractor	Continuous
	Plan construction to take place during the drier winter months	Contractor, Developer	Once-Off
	Plan construction activities to have the smallest possible footprint	Contractor, Developer	Continuous
	Minimise the width of the construction servitude across a wetland zone	Contractor, Developer	Once-Off

Activity / issue	Action required	Responsible party	Frequency
	Demarcate the construction footprint prior to commencement of construction and ensure that all workers and contractors are aware that access beyond the demarcated areas are not allowed Where the structures will affect a wetland, the edge / boundary of this wetland must be clearly demarcated in the field with poles, sticks, or any solid structure that will last for the duration of the development. These indicators could be coloured as follows and communicated to workers Red – Indicating the edge / boundary of the wetland Orange – Indicating the edge of the buffer zone	ELO, Contractor, ECO	Continuous
	Plan construction camps to be placed outside of watercourses and their associated buffer zones	Contractor, Project Engineer	Once – Off
	Plan construction activities that necessitate water crossings to only cross watercourses at designated points	Contractor, Project Engineer	Continuous
	Avoid linear disturbances that run parallel to a watercourse	Contractor, Project Engineer	Continuous
Footprint and related	Make use of existing road servitudes as far as possible	Contractor, ECO, ELO	Continuous

Activity / issue	Action required	Responsible party	Frequency
impacts	Minimise the width of the construction servitude across the wetland zone and demarcated the construction footprint prior to commencement of construction and ensure that all workers and contractors are aware that access beyond the demarcated areas are not allowed	Contractor, Project Engineer	Once - Off
	Only use access roads as designated during the planning phase	Contractor, ELO	Continuous
	Only cross watercourses at designated points should this be absolutely necessary	Contractor, ELO	As necessary
	Crossings to be undertaken with only one vehicle that have the minimum footprint as decided on during planning	Contractor, ELO	As necessary
	Limit compaction by not working in wet conditions and limiting vehicular access. Ensure that all workers and contractors are aware of this	Contractor, ELO	Continuous
	Do not permit vehicular or pedestrian access into natural areas or into seasonally wet areas during and immediately after rainy periods, until such a time that the soil has dried out.	Contractor, ELO	Continuous

Activity / issue	Action required	Responsible party	Frequency
	Only necessary traffic should be allowed within these demarcated areas	Contractor, ELO	Continuous
	Contractors should refrain from impacting areas beyond the demarcated construction area	Contractor, ELO	Continuous
	Minimise disturbance and loss of soil	Contractor, ELO	Continuous
	The contractor must avoid traffic or storing of equipment and material in vegetated areas that will not be cleared	Contractor, ELO	Continuous
General health safety of workforce	Due to the presence of slimes a radiation survey should be conducted prior to construction to ensure safety of the construction personnel.	Developer, Contractor	Once-off
Underground conditions (Geotechnical conditions)	Detailed geotechnical investigation must be conducted along the power line route as well at the substation position and to provide site specific appropriate founding solutions.	Developer	As necessary
	The recurrence interval of mining induced seismic events should be determined and taken into consideration for the design of pylons where applicable.	Developer	As necessary

Activity / issue	Action required	Responsible party	Frequency
	Due to the presence of slimes a radiation survey should be conducted prior to construction to ensure safety of the construction personnel.	Developer	As necessary
	The wind factor (direction and strength) should be determined and incorporated in the design of pylon foundations.	Developer	As necessary
	Steep slopes (>45°) and areas immediately below them should be avoided for the siting of pylons and maintenance roads wherever possible. These areas are subject to slope failure and are vulnerable to erosion	Developer	As necessary

Table 3: Construction Phase: Environmental Management Programme for the proposed project

Activity / issue	Action required	Responsible party	Frequency
Vegetation Impacts	Where possible, the provincially protected species that were confirmed to occur along the line to be expanded i.e. (Crinum graminicola, Protea welwitchii and Nerine angustifolia), as well as at the substation site (Habenaria species), should be avoided by construction and related activities. The species should be marked or cordoned off in order to protect them from construction activities and vehicles. Construction workers should be made aware of the species and the aim to protect them from damage.	Contractor	As necessary
	If these species are deemed to be under threat from the construction activity, these plants be removed by a suitably qualified specialist and replanted as part of vegetation rehabilitation after the construction (Note, these plants may only be removed with the permission of the provincial authority and as provided for in the Record of Decision).	Contractor	As necessary
	If the provincially protected species are used as part of rehabilitation, their survival must be monitored for at least two growing seasons after rehabilitation was completed	Contractor	As necessary
	Construction workers may not tamper or remove these plants and neither may anyone collect seed from the plants without permission from the local authority	Contractor	As necessary

Activity / issue	Action required	Responsible party	Frequency
	construction camps or access roads are going to impact on a larger area of remnant rocky grassland and moist grassland, then the footprint of these sites must be scanned by a botanist/ecologist to verify that no Declining or threatened plant species occur. If such species are recorded, these species should be relocated in accordance to GDARD specifications.		
	As the rocky grasslands and moist grasslands are classified as sensitive, the work area (e.g. area to be disturbed) in the rocky grassland and moist grassland must be kept to a minimum and therefore manual labour is recommended to keep the servitude as small as possible, with no heavy vehicles driving over or turning within the remnant rocky grasslands and moist grasslands.	Contractor, ELO, ECO	Continuous
	No activity must be allowed to impact on the vegetation within the Class 3 ridge area south of Princes substation.	Contractor, ELO, ECO	Continuous
	A temporary fence or demarcation must be erected around the construction area (include the servitude, construction camps, areas where material is stored and the actual footprint of the development) to prevent access to sensitive environs.	Contractor, ELO, ECO	Continuous
	Prohibit vehicular or pedestrian access into natural areas beyond the demarcated boundary of the construction area (specific to the rocky grassland and moist grassland).	Contractor, ELO, ECO	Continuous

Activity / issue	Action required	Responsible party	Frequency
	No open fires are permitted.	Contractor, ELO, ECO	Continuous
	Formalise access roads and where possible, make use the existing road through the rocky grassland / moist grassland, rather than creating new routes through naturally vegetated areas.	Contractor, ELO, ECO	Continuous

Activity / issue	Action required	Responsible party	Frequency
	A vegetation rehabilitation plan should already be implemented during construction and include the following: The rocky grassland must be removed as sods and stored within transformed vegetation or other disturbed areas. The sods must preferably be removed during the winter months and be replanted by latest springtime. The sods should not be stacked on top of each other. Once construction is completed, these sods should be used to rehabilitate the disturbed areas from where they have been removed. In the absence of timely rainfall, the sods should be watered well after planting and at least twice more over the next 2 weeks. Moist grasslands could also be removed as sods, but should be watered while stored until such time that it could be used for rehabilitation. Cordon off areas that are under rehabilitation as no-go areas	Contractor, ELO	Continuous
	using danger tape and steel droppers. If necessary, these areas should be fenced off to prevent vehicular, pedestrian and livestock access until such time that monitoring confirms that rehabilitation was successful (minimum of 2 years).		
	Construction workers may not remove flora and neither may anyone collect seed from the plants without permission from the local authority.	Contractor, ELO	Continuous

Activity / issue	Action required	Responsible party	Frequency
	No activities should take place during rainy events and at least 2 days afterwards	Contractor, ELO	Continuous
	Maintain site demarcations in position until the cessation of construction work.	Contractor, ELO	Continuous
	After construction, the land must be cleared of rubbish, surplus materials, and equipment, and all parts of the land must be left in a condition as close as possible to that prior to construction.	Contractor, ELO	Continuous
	A 30 m buffer zone should be recognised from the edge of the wetland areas.	Contractor, ELO	Continuous
Impact on watercourse	No activities should take place in the watercourses and associated buffer zone. Where the above is unavoidable, only the necessary footprint and additional access roads can be considered. This is subjected to authorization by means of a water use license.	Contractor	Continuous
	Construction in and around watercourses must be restricted to the dryer winter months.	ELO, Contractor	Continuous
	No activities should take place within these areas without a Water Use License granted by the Department of Water and Sanitation (DWS) for these activities.	Contractor, ELO	Continuous
	Management of point discharges must be implemented	ELO, Contractor	Continuous

Activity / issue	Action required	Responsible party	Frequency
	A temporary fence or demarcation must be erected around the works area to prevent access to sensitive environs. The works areas generally include the servitude, construction camps, areas where material is stored and the actual footprint of infrastructure.	ELO, Contractor	Continuous
	Plan watercourse crossings to take place at pre-determined points such as where the wetland width (and thus area to be impacted) is the smallest	Contractor, ECO, ELO	Continuous
	Formalise access roads and make use of existing roads and tracks where feasible, rather than creating new routes through naturally vegetated areas.	Contractor, Project Engineer	Once - Off
	Management of on-site water use and prevent stormwater or contaminated water directly entering the watercourse	Contractor, ECO, ELO	Continuous
	Planning of construction site must include eventual rehabilitation / restoration of indigenous vegetative cover	Contractor, ECO, ELO	Once off
	Alien plant eradication and follow-up control activities prior to construction, to prevent spread into disturbed soils, as well as follow-up control during construction	Contractor, ECO, ELO	As necessary
	The amount of vegetation removed should be limited to the least amount possible	Contractor, ECO, ELO	Continuous
	Rehabilitation of damage/impacts that arise as a result of construction must be implemented immediately upon completion of construction	Contractor, ECO, ELO	Continuous

Activity / issue	Action required	Responsible party	Frequency
Impact on watercourse	Drip trays must be utilised during repairs and maintenance of all machinery. The depth of the drip tray must be determined considering the total amount / volume of oil in the vehicle. The drip tray must be able to contain the volume of oil in the vehicle	Contractor, ELO	Continuous
	Plan watercourse crossings to take place at pre-determined points such as where the wetland width (and thus area to be impacted) is the smallest	Contractor, ECO, ELO	Continuous
	Drip trays (minimum of 10cm deep) must be placed under all leaking vehicles that stand for more than 24 hours. Vehicles suspected of leaking must not be left unattended, drip trays must be utilised	Contractor, ELO	Continuous
	Cement and plaster should only be mixed within mixing trays. Washing and cleaning of equipment should also be done within a bermed area (outside of the wetland buffer), in order to trap any cement or plaster and avoid excessive soil erosion. These sites must be rehabilitated prior to commencing the operational phase	Contractor, ELO, ECO	As necessary
	The mixing of concrete should only be done at specifically selected sites on mortar boards or similar structures to contain run-off into drainage lines, streams and natural vegetation	Contractor, ELO, ECO	As necessary

Activity / issue	Action required	Responsible party	Frequency
	Materials such as fuel, oil, paint, herbicide and insecticides must be sealed and stored in bermed areas or under lock and key, as appropriate, in well-ventilated areas. These substances must be confined to specific and secured areas within the contractor's camp, and in a way that does not pose a danger of pollution even during times of high rainfall	Contractor, ELO, ECO	Continuous
	Storage of materials as described above may not be within the 1:100 floodline, watercourses or associated buffer areas	Contractor, ELO, ECO	Continuous
	In the case of pollution of any surface or groundwater, the Regional Representative of the Department of Water and Sanitation (DWS) must be informed immediately	Contractor, ELO	As necessary
	All equipment should be parked overnight and/or fuelled at least 30 meters from the wetland	Contractor, ELO	As necessary
	Provision of adequate sanitation facilities located outside of the wetland/riparian area or its associated buffer zone	Contractor, ELO, ECO	Continuous
	Remove all construction equipment and material on completion of construction	Contractor, ELO	Once off
	Education of the construction staff about the value of wildlife and environmental sensitivity.	Contractor, ELO	Once off
Fauna Impacts	Restrict access to the suitable and sensitive habitats of faunal species.	Contractor, ELO	Continuous

Activity / issue	Action required	Responsible party	Frequency
	The contractor/contractors must ensure that no animals are disturbed, trapped, hunted or killed during the construction phase. Conservation-orientated clauses should be built into contracts for construction personnel, complete with penalty clauses for non-compliance.	Contractor, ELO	Continuous
	Use existing tracks where possible, restrict vehicles to track.	Contractor, ELO	Continuous
	Restrict construction activities to the smallest possible area of development sites. Make temporary plans during construction to control runoff from bare surfaces within the substation footprint. Rehabilitate new pylon sites within natural grassland using locally indigenous plants.	Contractor, ELO	Continuous
	Control of runoff and resulting erosion, which will be most difficult at the alternative dump-top site with access and extensions down the steep sides.	Contractor, ELO	Continuous
	Enhancement of the existing catchment walls/dams around the base of the alternative dump site. Check of underground water before, during and after construction on and around the alternative mine dump site.	Contractor, ELO	Continuous
	No construction-related activities should be allowed within sensitive habitat, such as in or near the watercourse or on unnecessarily large areas of natural grassland.	Contractor, ELO	Continuous

Activity / issue	Action required	Responsible party	Frequency
	Follow/replace existing line(s) and minimise disturbance during pylon construction / line erection. Careful on grass- / wetlands.	Contractor, ELO	Continuous
	Minimise disturbance. Work within pylon footprint.	Contractor, ELO	Continuous
	It is proposed that the watercourse and a buffer be conserved so that they can continue to supply an effective connectivity service across the area	Contractor, ELO	Continuous
	Cement and plaster should only be mixed within mixing trays. Washing and cleaning of equipment should also be done within a bermed area (outside of the wetland buffer), in order to trap any cement or plaster and avoid excessive soil erosion. These sites must be rehabilitated prior to commencing the operational phase	Contractor, ELO, ECO	As necessary
Impact on ground water and soil.	The mixing of concrete should only be done at specifically selected sites on mortar boards or similar structures to contain run-off into drainage lines, streams and natural vegetation	Contractor, ELO, ECO	As necessary
	Materials such as fuel, oil, paint, herbicide and insecticides must be sealed and stored in dedicated sheltered and bunded areas or under lock and key, as appropriate, in well-ventilated areas. These substances must be confined to specific and secured areas within the contractor's camp, and in a way that does not pose a danger of pollution even during times of high rainfall	Contractor, ELO, ECO	Continuous

Activity / issue	Action required	Responsible party	Frequency
	Storage of materials as described above may not be within the 1:100 floodline, watercourses or associated buffer areas	Contractor, ELO, ECO	Continuous
	In the case of pollution of any surface or groundwater, the Regional Representative of the Department of Water and Sanitation (DWS) must be informed immediately	Contractor, ELO	As necessary
	All equipment should be parked overnight and/or fuelled at least 30 meters from the wetland	Contractor, ELO	As necessary
	Drip trays (minimum of 10cm deep) must be placed under all leaking vehicles that stand for more than 24 hours. Vehicles suspected of leaking must not be left unattended, drip trays must be utilised	Contractor, ELO, ECO	Continuous
	Drip trays must be utilised during repairs and maintenance of all machinery. The depth of the drip tray must be determined considering the total amount / volume of oil in the vehicle. The drip tray must be able to contain the volume of oil in the vehicle	Contractor, ELO, ECO	Continuous
	Provision of adequate sanitation facilities located outside of the wetland/riparian area or its associated buffer zone	Contractor, ELO, ECO	Continuous
	Remove all construction equipment and material on completion of construction	Contractor, ELO	Once off
Erosion and	Do not allow erosion to develop on a large scale before taking action.		

Activity / issue	Action required	Responsible party	Frequency
Sedimentation	Increased run-off during construction must be managed using berms and other suitable structures as required to ensure flow velocities are reduced; this must be done in consultation with the ECO	Contractor, ELO, ECO	Continuous
	Where possible, no construction / activities should be undertaken within the moist grasslands. The extent of wetland conditions should be verified by a wetland specialist and no activities should take place within these areas without that a Water Use License was granted by the Department of Water Affairs (DWA) for these activities	Contractor, ELO, ECO	Continuous
	Make use of existing roads and tracks where feasible, rather than creating new routes through vegetated areas.	Contractor, ELO, ECO	As necessary
	The existing tar road that crosses the tributary of the Klip River east of the line to be rebuilt must be upgraded and stabilised prior to being used as an access road.	Contractor, ELO, ECO	As necessary
	Leave as much natural vegetation as intact as possible during construction.	Contractor, ELO, ECO	As necessary
	Retain vegetation and soil in position for as long as possible, removing it immediately ahead of construction / earthworks in that area (DWAF, 2005).	Contractor, ELO	Continuous

Activity / issue	Action required	Responsible party	Frequency
	Remove only the vegetation where essential for construction and do not allow any disturbance to the adjoining natural vegetation cover. The grassland can be removed as sods and re-established after construction is completed.	Contractor, ELO, ECO	Continuous
	Colonisation of the disturbed areas by plants species from the surrounding natural vegetation must be monitored to ensure that vegetation cover is sufficient within one growing season. If not, then the areas need to be rehabilitated with a grass seed mix containing species that naturally occur within the study area.	Contractor, ELO, ECO	Continuous
	Protect all areas susceptible to erosion (especially the sloped rocky grassland) and ensure that there is no undue soil erosion resultant from activities within and adjacent to the construction camp and work areas.	Contractor, ELO, ECO	Continuous
Spread of alien invasive	Alien invasive species, in particular category 1 species that were identified within the study area should be removed from the development footprint and immediate surrounds, prior to construction or soil disturbances. By removing these species, the spread of seeds will be prevented into disturbed soils which could thus have a positive impact on the surrounding natural vegetation.	Contractor, ELO, ECO	Continuous
	All alien seedlings and saplings must be removed as they become evident for the duration of construction.	Contractor, ELO, ECO	Continuous

Activity / issue	Action required	Responsible party	Frequency
	All construction vehicles and equipment, as well as construction material should be free of plant material. Therefore, all equipment and vehicles should be thoroughly cleaned prior to access on to the construction areas. This should be verified by the ECO.	Contractor, ELO, ECO	Continuous
	Establish an on-going monitoring programme to detect and quantify any alien species that may become established and identify the problem species (as per Conservation of Agricultural Resources Act 1983 (Act No. 43 of 1983).	Developer	As necessary
	Soil stockpiles should not be translocated from areas with alien plants into the construction site so as to avoid the development of a soil seed bank of alien plants within the stock-piled soil.	Contractor, ELO, ECO	As necessary
	All declared alien vegetation must be identified and managed in accordance with the Conservation of Agricultural Resources Act 1983 (Act No. 43 of 1983).	Contractor, ELO, ECO	Continuous
	A register of the methods used, dates undertaken, as well as herbicides and dosage used must be kept and available on site. The register must also include incidents of poisoning or spillage	Contractor, ELO	As necessary
	Ensure that contractors can identify the relevant plants and are aware of the removal procedures	Developer	As necessary

Activity / issue	Action required	Responsible party	Frequency
	Construction equipment must be cleaned prior to site access. This will prevent alien invasive seed from other sites to spread into disturbed soils	Contractor, ELO	Continuous
	Manual removal methods are preferred to chemical control	Contractor, ELO	As necessary
Environmental incidents	The contractor must take corrective action to mitigate an incident appropriate to the nature and scale of the incident and must also rehabilitate any residual environmental damage caused by the incident or by the mitigation measures themselves	Contractor , ELO,	Continuous
	Materials storage areas will not be allowed in close proximity to ecologically sensitive areas	Contractor	Continuous
Hazardous materials	Materials storage areas should be sited outside the 1:50 year flood line of watercourses	Contractor, ECO	Continuous
storage	All hydrocarbons must be stored in a bunded facility.	ELO, Contractor	Once off
	Hazardous chemicals or potentially hazardous chemicals used during construction shall be stored in secondary containers and all relevant Material Safety Data Sheets (MSDSs) shall be available on site	Contractor	Continuous

Activity / issue	Action required	Responsible party	Frequency
	The relevant emergency procedures relevant to particular chemicals used on site, as per the MSDSs and suppliers guidelines, will be followed in the event of an emergency	Contractor	Continuous
	The contractor shall prevent discharge of any pollutants such as cement, concrete, lime, chemicals, fuels and oils into any water sources and adequate storm water control measures will be implemented where these substances are handled	Contractor	Continuous
	Vehicles and machinery may not veer from the dedicated roads.	Contractor	As necessary
	Once construction is complete, obsolete roads should be obliterated by breaking the surface crust and erecting earth embankments to prevent erosion, while the natural species composition should be reestablished.	Contractor	As necessary
Soil management	It is advised that environmental audits be undertaken by an independent party during this construction period, especially in sensitive areas.	Contractor	As necessary
	Particular attention should be paid to drainage and no stormwater should be allowed to stand in pools adjacent to buildings as detailed in the Geotech Report undertaken during the basic assessment process	Contractor, ELO, ECO	Continuous
Handling and disposal of	No discharge of pollutants such as cement, concrete, lime, chemicals, fuels or oils will be allowed into any water resource	ELO, Contractor	Continuous

Activity / issue	Action required	Responsible party	Frequency
contaminated water	Only above ground temporary storage tanks will be allowed on site	ELO, Contractor	Continuous
	Contaminated or potentially contaminated water will be kept separated from unpolluted stormwater and no unpolluted stormwater will be allowed into the conservancy tank	ELO, Contractor	Continuous
Underground conditions (Geotechnical conditions)	The possible presence of shallow rock (quartzite or hardpan ferricrete) within 1,5m of surface could result in areas of difficult excavation, NHBRC class R. In these areas a shallow perched water table could also be present during the wet season and sub-surface drainage might be required.	Contractor, ELO	As necessary
	Groundwater pollution is a huge threat to the groundwater (a scarce resource) and adequate measures need to be implemented for the disposal of sewage and waste water etc. during the construction process.	Contractor, ELO	Continuous
	All waste water from offices, workshops etc. should be adequately controlled and disposed of.	Contractor, ELO	Continuous
	Steep slopes (>45°) and areas immediately below them should be avoided for the siting of pylons	Contractor, Developer	Continuous
	and maintenance roads wherever possible. These areas are subject to slope failure and are		
	vulnerable to erosion.		

Activity / issue	Action required	Responsible party	Frequency
	Construction in close proximity of the pan and vlei area need to be avoided. This area should be spanned by the power line with no pylons placed.	Contractor, Developer	Continuous
	Locate construction camps and stock yards in the least visible areas	Contractor, ELO, ECO	As necessary
	Establish screening planting around the perimeter of the substation, especially along the southern, western and eastern border perimeter to minimise intrusive views from the residential areas.	Contractor, ELO	As necessary
	Erect temporary screen of shade cloth around the construction site and camp, of sufficient height to prevent viewsof the site from surrounding viewpoints.	Contractor, ELO	As necessary
Visual Impacts	Make use of the natural screening capacity of the site by placing these facilities in the lower lying areas of the study area or adjacent a dense vegetation patch with sufficient height to conceal these project components.	Contractor, ELO	As necessary
	The screening capacity of the site can be temporarily enhanced through the erection of a 2 m high shade cloth fence around the construction camp and substation site during construction. The colour of the shade cloth should be similar to that of the adjacent vegetation, i.e. a light brown or green.	Contractor, ELO	As necessary

Activity / issue	Action required	Responsible party	Frequency
	Keep the construction camp neat and tidy at all times. Remove any waste products from the site or contain it in an enclosed area out of the sight from viewers.	ELO, Contractor	Continuous
	Retain as much of the existing vegetation as possible, specifically existing mature trees that contributes to the natural screening capacity of the study area.	ELO, Contractor	Continuous
	Working hours shall generally be restricted to daylight hours	ELO, Contractor	Continuous
Lighting	If working hours are required outside of daylight hours, the contractor shall provide notification by completing the Night work Application three days in advance of the work taking place.	ELO, Contractor	Continuous
	Security lights shall be directed from the perimeter wall towards the centre of the camp with a down angle	ELO, Contractor	Continuous
	Litter generated by the construction crew must be collected in rubbish bins and disposed of weekly at registered waste disposal sites.	ELO, Contractor	Weekly
Waste management	All building rubble, solid and liquid waste etc must be disposed of as necessary at an appropriately licensed refuse facility.	ELO, Contractor	Once off, as necessary
	Ensure that no refuse wastes are burnt on the premises or on surrounding premises. No fires will be allowed on site.	ELO, Contractor	Monitor daily
	The construction site must be kept in a clean and orderly state at all times.	Contractor, Construction crew	Monitor daily

Activity / issue	Action required	Responsible party	Frequency
	Ensure that no litter, refuse, wastes, rubbish, rubble, debris and builders wastes generated on the premises be placed, dumped or deposited on adjacent/surrounding properties during or after the construction period of the project are disposed of an approved at dumping site as approved by the Council.	ELO, Contractor	Monitor daily - weekly
	No stockpiles or construction materials may be stored or placed within any drainage line that may be in close proximity of storm water drains	Contractor, ELO, ECO	Continuous
Storm water Management	Should a freak storm displace the temporary earth embankments or other erosion control structures, a visual inspection of the site must be made and any damage be recorded. Any damage and loss of soil resulting from a storm is to be remedied immediately. Should the temporary walls collapse due to construction error, the contractor is to fund the remediation process	Contractor, ELO, ECO	Continuous
	Storm water at the construction crew camp must be managed so as to reduce the silt loads into the ecological environment. Measures must be implemented to distribute storm water as evenly as possible to avoid point sources of erosion	Contractor, ELO, ECO	Continuous
	The site must be managed in a manner that prevent pollution of drains, downstream watercourses or groundwater, due to suspended solids, silt or chemicals	Contractor, ELO, ECO	Continuous

Activity / issue	Action required	Responsible party	Frequency
	No stockpiles or construction materials may be stored or placed in close proximity to storm water drains.	Contractor, ELO, ECO	Continuous
	Temporary cut-off drains and berms may be required to capture storm water and promote infiltration.	Contractor, ELO, ECO	Continuous
	Construction and the use of construction machinery should be limited between 06h00 and 18h00 on weekdays only.	Developer, Contractor	Monitor daily
	Institute noise control measures throughout the construction phase for all applicable activities, including the construction times.	ELO, Contractor	Once off, as necessary
Noise management	Ensure that noise licensers are installed on the construction vehicles and machineries to reduce the noise level	ECO, ELO, Contractor	Continuous
Noise management	Inform residents of nearby residential areas of planned noisy activities outside the timeframes stated above.	ECO, ELO, Contractor	Once off, as necessary
	No construction should occur during weekends, unless the adjacent residents have been notified in writing at least three days in advance.	ELO, Contractor	Once off, as necessary
	Construction activities must abide by the national noise laws and the municipal noise by-laws with regard to the abatement of noise caused by mechanical equipment.	Developer, ELO, Contractor	Continuous
Dust control	Wet all unprotected cleared areas and stockpiles with water to suppress dust pollution during dry and windy periods.	ECO, ELO	As necessary

Activity / issue	Action required	Responsible party	Frequency
	Ensure proper rehabilitation of disturbed areas in order to minimise bare patches.	ELO, Contractor	Continuous
	Ensure that the construction vehicles are under the control of competent personnel and are in proper working order.	Contractor	Continuous
	Ensure that only suitably qualified personnel use construction vehicles	Contractors	Continuous
	Ensure that the contact details of the police or security company and ambulance services are available on site	Contractor	Continuous
Orient professional	Limit access to the construction crew camp to construction workers through access control.	ELO, Contractor	Continuous
Crime, safety and security	Comply with the requirements of the Occupational Health and Safety Act, 1993 (Act No.85 of 1993) requirements.	ELO, Contractor	Continuous
	Ensure that the handling of equipment and materials is supervised and adequately instructed.	ELO, Contractor	Continuous
	Vehicular traffic during construction activities must be limited to a maximum speed limit of 30 km/hr.	ELO, Contractor	Continuous
	Site notices informing the public of the planned activities must be placed at visible locations a few days prior to any blasting.	ELO, Contractor	As necessary
	The security fence around the development site must be completed before construction commences internally.	ELO, Contractor	Once-off

Activity / issue	Action required	Responsible party	Frequency
	Security fence is to be inspected daily to ensure no illegal entry points are created.	ELO, Contractor	Daily
	The site and crew are to be managed in strict accordance with the Occupational Health and Safety Act, 1993 (Act No.85 of 1993) and the National Building Regulations.		Continuous
	The contractor must supply his own security arrangements for the construction camp within the framework of the EMPr.	Contractor, ELO	Continuous
	Equipment and materials must be handled by staff that have been supervised and adequately trained.	Contractor, ELO	Continuous
	Staff must be regularly updated about the safety procedures.	Contractor, ELO	Continuous
	Emergency facilities must be available and adequately supplied for use by staff and customers.	Contractor, ELO	Continuous
	Ensure that the handling of equipments and materials is supervised and adequately instructed.	Contractor, ELO	Continuous
	Limit access to the construction crew camp only to the workforce.	Contractor, ELO	Continuous
	Do not allow the movement of public within the development site by posting notices at the entrance gates, and where necessary on the boundary fence.		Once-off, monitor daily

Activity / issue	Action required	Responsible party	Frequency	
	Appropriate notification signs must be erected, warning the residents and visitors about the hazards around the construction site and presence of heavy vehicles		Once-off, or as necessary	
	Topsoil and subsoil must be placed on opposite sides of the trench and must be kept separate throughout construction and rehabilitation	Contractor, ELO, ECO	As necessary	
Excavation	Topsoil must not be stockpiled for an extensive period (> 3 months). This is to prevent the redundance of the existing seed bank as well as the alteration of the soil characteristics (permeability, bulk density etc.).	ELO, ECO, Contractor	As necessary	
	Erect signs and/or danger tape around the exposed excavations to warn the public of the inherent dangers.	ELO, Contractor	Continuous	
	Ensure that excavated and stockpiled soil material is stored and bermed on the higher lying areas of the site and not in any storm water run-off channels or any other areas where it is likely to cause erosion or where water would naturally accumulate.	ECO, Contractor	As necessary	
Stockpiling soil	The areas where excavated soil will be stockpiled must be bordered by berms to prevent soil loss caused by rain.	ELO, Contractor	As necessary	
	Topsoil must be reinstated.	ELO, Contactor	As necessary	

Activity / issue	Action required	Responsible party	Frequency
	Should any archaeological artefacts be exposed during excavation, or on the area where the artefacts be found, shall cease immediately and the ECO shall be notified as soon as possible.	ELO, Contractor	As necessary
Heritage Impacts	Upon receipt of such notification, the ECO will arrange for the excavation to be examined by an Archaeologist as soon as possible	ECO, Contractor	As necessary
Heritage impacts	Under no circumstances shall archaeological artefacts be removed, destroyed or interfered.	ELO, Contractor	Continuous
	Any archaeological sites exposed during construction activities may not be disturbed prior to authorisation by the South African Heritage Resources Agency or Archaeologist.	ECO, Contractor	As necessary
	Access to the site must follow current and established routes The contractor should be responsible for any damage caused to the road or road curb/verges.	,	Continuous
Traffic impact	Apprpriate traffic control and warning signage must be implemented during the entire construction phase.	Developer, Contractor	Continuous
	No vehicles will be allowed within the 30m buffer of sensitive environments (wetland, pans, drainage lines)	Developer, Contractor	Continuous

Table 4: Operational Phase: Environmental Management Programme for the proposed project

Activity / issue	Action required	Responsible party	Frequency
	Ensure that maintenance work does not take place haphazardly, but according to a fixed plan.	ELO, Contractor	Continuous
	Cordon off areas that are under rehabilitation as no-go areas using danger tape and steel droppers. If necessary, these areas should be fenced off to prevent vehicular, pedestrian and livestock access	ELO, Contractor	Continuous
	Maintenance workers may not trample natural vegetation and work should be restricted to previously disturbed footprint. In addition, mitigation measures as set out for the construction phase should be adhered to.	ELO, Contractor	Continuous
Vegetation Impacts	Introduce adequate sedimentation control measures at watercourse crossings and when excavation or disturbance within moist grasslands takes place.	ELO, Contractor	Continuous
	Address erosion donga crossings, applying soil erosion control and bank stabilisation procedures as specified by the ECO.	ELO, Contractor	Continuous
	Do not allow erosion to develop on a large scale before effecting repairs. When in doubt, seek advice from the ECO.	ELO, Contractor	Continuous
	Repair all erosion damage as soon as possible and in any case not later than six months before the termination of the Maintenance Period to allow for sufficient rehabilitation growth	ELO, Contractor	Continuous

Activity / issue	Action required	Responsible party	Frequency
Pollution of the wetland	In the event that maintenance must be carried out, all equipment should be parked overnight and/or fuelled at least 500 meters from a watercourse	Developer	Continuous
Prevent/limit sedimentation	The contractor shall ensure that a method statement is prepared prior to maintenance work to ensure that excessive quantities of sand, silt and silt-laden water do not enter watercourses. Appropriate measures, e.g. erection of silt traps, or drainage retention areas to prevent silt and sand entering drainage or watercourses must be taken	Developer	As necessary
	Plan monitoring during the operational phase to ensure that the construction footprint is adequately rehabilitated	Developer	As necessary
	During maintenance or emergencies in areas that slope toward wetlands, install sediment barriers along the edge of the maintenance activity as necessary to prevent sediment flow into wetlands	Developer	As necessary
Preventing spread of	Plan an alien invasive plant work group that can carry out follow-up alien plant control for at least three years after construction	Developer	As necessary
alien invasive	Ensure that contractors can identify the relevant plants and are aware of the removal procedures	Developer	As necessary
Fauna Impacts	Direct light away from surrounding, use 'yellow' lights.	Developer	As necessary

Activity / issue	Action required	Responsible party	Frequency
	Flat area with absorbent soils, minimise solid surfaces.	Developer	As necessary
	Mow to sustain grasslands, reduce weeds, eliminate aliens. Sustain short-grass areas.	Developer	As necessary
	Control workforce and ablutions. Install temporary facilities.	Developer	As necessary
	Monitor and control during annual clearance operations. Mow, and spray woody invasive aliens.	Developer	As necessary
	Use Eskom-EWT scaring protocols.	Developer	As necessary
	Monitor under pylons annually for electrucutions.	Developer	As necessary

Table 5: Rehabilitation Phase: Environmental Management Programme for the proposed project

Activity / issue	Action required	Responsible party	Frequency	
Erosion	The contractor shall be responsible for rehabilitating all eroded areas in such a way that the erosion potential is limited after construction has been completed	,	During and immediately after construction	

Activity / issue	Action required	ction required Responsible party Frequency	
	All slopes that are disturbed during construction should be stabilised immediately to prevent erosion	Contractor	During and immediately after construction
	Re-vegetation should be done immediately after construction, especially in sloped areas	Contractor	During and immediately after construction
	Disturbed areas that require rehabilitation should be mulched to encourage vegetation re-growth	Contractor	As necessary
	Bare ground exposed after vegetation removal must be rehabilitated as soon as possible	Contractor, ELO, ECO	As necessary
Mobilisation pollutants	In case of emergencies or unforeseen events, problem must be remediated immediately and any spillage into any watercourses be reported to the Department of Water and Sanitation. In addition, the soil must be stabilised (import additional topsoil if necessary) and revegetated as soon as possible. Re-vegetation should include seeds from the adjacent grassland and any rescued protected plants and/or plants of conservation concern that might have been impacted upon by the emergency / unforeseen event	•	As necessary
	Remove all project-related material used to support equipment on completion of construction	Contractor, ELO	Once off
	Any contaminated soil from the onsite needs to be removed and properly disposed off	Contractor, ELO,ECO	As necessary

Activity / issue	Action required	Responsible party	Frequency
	Materials such as fuel, oil, paint, herbicides and insecticides must be sealed and stored in bermed areas or under lock and key, as appropriate, in well-ventilated areas	, ,	Continuous
	These substances must be confined to specific and secured areas within the contractor's camp, and in a way that does not pose a danger of pollution even during times of high rainfall	· '	Continuous
	Drip trays must be utilised during repairs and maintenance of all machinery. The depth of the drip tray must be determined considering the total amount / volume of oil in the vehicle. The drip tray must be able to contain the volume of oil in the vehicle	,	As necessary
	Provision of adequate sanitation facilities located outside of the wetland/riparian area or its associated buffer zone	Contractor, ELO	Continuous
	Any water discharged must comply with the relevant Water Quality limits/guidelines specified by DWA.	Contractor, ELO	As necessary

AUGUST 2016

9. CONCLUSION

Provided this project is mitigated, as per the EMPr, the project will result in limited negative environmental impacts that can be mitigated through implementation of this EMPr. It is the applicant's responsibility to ensure that this EMPr is made binding on the contractor by including the EMPr in the contract documentation. The contractor should thoroughly familiarise himself with the requirements of the EMPr and appoint an environmental liaison officer (ELO) to oversee the implementation of the EMPr on a day-to-day basis.

Parties responsible for transgression of this EMPr should be held responsible for any rehabilitation that may need to be undertaken. Parties responsible for environmental degradation through irresponsible behaviour/negligence should receive penalties.

Key issues

- Construction should take place in the dry season, leaving enough time for the germination
 of seeds and revegetation of barren areas before the onset of the rainy season;
- Warning tape must be erected to inform public of the inherent dangers; and
- Regarding potential blasting activities that may be required on certain areas, it is important that the adjacent landowners are informed of these planned activities a few days in advance and that site notices informing the public are strategically placed at visible locations.

APPENDIX 1: INCIDENT AND ENVIRONMENTAL LOG

	ENVIRONMENTAL INCIDENT LOG				
Date	Env. Condition	Comments (Include any possible explanations for current condition and possible responsible parties. Include photographs, records etc. if available)	Corrective Action Taken (Give details and attach documentation as far as possible)	Signature	

)16

APPENDIX 2: INCIDENT AND ENVIRONMENTAL LOG

COMPLAINT	S RECORD SHEET	File Ref:	DATE:
		Page of	
COMPLAINT RAISED BY:			
CAPACITY OF COMPLAINANT:			
COMPLAINT RECORDED BY:			
COMPLAINT:			
PROPOSED REMEDIAL ACTION:			
PROPOSED REMIEDIAL ACTION.			
F00:	Defe		
ECO:	Date:		
NOTES BY ECO:			
ECO:	 _ Date:	Site Manager:	Date:

APPENDIX 3: EAP CURRICULUM VITAE

CURRICULUM VITAE

Name: THABANG AMOS SEKELE (IAIAsa)

Name of Firm: ENVIROLUTION CONSULTING (PTY) LTD

Position: Project Co-ordinator and Environmental Control Officer

Date of Birth: 23 March 1988 Nationality: South African

Languages: English, Afrikaans, Sepedi, Setswana, Zulu

Association: International Association for Impact Assessment South Africa

EDUCATIONAL QUALIFICATIONS

BA, University of South Africa (Geography, Environmental Management), 2014

EMPLOYMENT EXPERIENCE

1. ENVIROLUTION CONSULTING

Envirolution Consulting is a specialist consulting company, focusing on Environmental Engineering and Management Consulting.

FEBRUARY 2015 - PRESENT: ENVIRONMENTAL CONSULTANT

Environmental Control Officer for the following projects (current/in process):

- Environmental Control Officer for Broadacres Residential Development, Fourways (Gauteng)
- Environmental Control Officer for Eskom construction of Bophirima Substation and associated 132
 kV power line, Vryburg (North West)
- Environmental Control Officer for Eskom construction of Freedom Park Substation and associated power line, Rustenburg (North West)
- Environmental Control Officer for Fairlands Rehabilitation and Embankment Protection of the Spruit River, Fairlands, Randburg (Gauteng)
- Environmental Control Officer for Khayalitsha Extension 11 Housing Project, Tembisa (Gauteng)
- Environmental Control Officer for Kruisfontein Phase 3 Bulk Water Supply Pipeline, Soshanguve,
 Tshwane (Gauteng)

- Environmental Control Officer for Stinkwater Water Reticulation and Yard Connections,
 Hammanskraal. Tshwane (Gauteng)
- Environmental Control Officer for Tsakane Housing Project, (Gauteng)
- Environmental Control Officer for Tsakane Bulk Water Services and Pump Station, (Gauteng)
- Environmental Control Officer for Villa Liza Sewage Pipe and Storm Water system installation,
 Boksburg (Gauteng)
- Environmental Control Officer for Gautrain Rapid Rail Link Project at Rhodesfield and Centurion Stations (Gauteng)
- Environmental Control Officer for Rainbow Chicken Expansion of farming operations at Bronkorstspruit (Gauteng)
- Environmental Control Officer for Johannesburg Development Agency Alexandra Automotive Industrial Park (Gauteng)
- Environmental Control Officer for Johannesburg Development Agency, Upgrade and Redevelopment of Paterson Park Recreational centre (Gauteng)
- Environmental Control Officer for Zamdela Civils Installations Project at Sasolburg (Free State)
- Environmental Control Officer for Reconstruction of Abbes Road and Ancillary works at Braamfisherville (Gauteng)
- Environmental Control Officer for Construction of Stormwater System along Ballyclaire Road,
 Bryanston (Gauteng)

Trainee Environmental Auditor for the following project(s):

Eskom Kusile Power Station Bi-Annual Audit (July 2015) at eMalahleni (Mpumalanga)

Project Co-ordinator for the following projects (current/in process):

- Basic Assessment for the development of Shangoni Gate reception facilities and associated infrastructure, Kruger National Park (SANParks)
- Basic Assessment for the construction of Plaatjies 132kV Substation and rebuilding of Plaatjies
 88kV powerline, Braamfisherville, City of Johannesburg Municipality, Gauteng Province (Eskom)
- Basic Assessment for the construction Tarlton-Westgate SAR Millsite 132kV line and expansion of the SAR Millsite substation, Krugersdorp, Gauteng Province (Eskom)
- Basic Assessment for the construction of 132 kV Westgate Ntshona substation and 132 kV powerline, Krugersdorp, Gauteng Province (Eskom)

- Basic Assessment for the construction of 132 kV Taunus-Diepkloof powerline and two 132 kV substations, Soweto, Gauteng Province (Eskom)
- Basic Assessment for the construction of 123kV Blue Hills Crowthorne Powerline and associated substation, Midrand (Eskom)

Compiled Environmental Management Plans/Programmes for the following projects:

- Stormwater System along Ballyclaire Road, Bryanston (Gauteng).
- Construction of the Parking Bay opposite Gautrain Station, Centurion (Gauteng)
- Reconstruction and Upgrade of Crownwood Road and Intersections, Johannesburg, Gauteng Province.
- Rehabilitation of Bridges on M1 over Oxford Road and Federation Road.
- Development of Sidewalks, Cycle Lanes and Storm Water Infrastructure in Meadowlands East,
 Soweto, Gauteng Province.

2. MYEZO ENVIRONMENTAL MANAGEMENT SERVICES (PTY) LTD

Myezo Environmental Management Services (Pty) Ltd, is a company that provides a range of environmental services mainly specialising in mining, since 2005. Responsibilities: environmentally related issues and administration.

2014 - 2015: ENVIRONMENTAL ADMINISTRATOR

Myezo projects included:

- Alexkor Sea Concession exporation Compiling background information document and general administration.
- Clover Alloys Maintaining and administering the project file and monitoring environmental compliance with the Environmental Management Programme

3. MOKGOBELA TRADING CC

Mokgobela Trading is a company mainly involved in providing building maintenance and minor construction services.

2013 - 2014: JUNIOR OPEATIONS ASSISTANT

Mokgobela duties included:

Observing external service providers in water-use licence applications

Drafting reports from public participation meetings

Occasionally supervising artisans on site

Observing senior colleagues in drafting reports

Gathering information about residents surroundings

Attending community forum meetings

Data capturing and creating spread sheets

Answering telephone queries

Booking meetings

Drafting of memos

REFERENCES:

Mr Gesan Govender

Director

Envirolution Consulting

Tel: 086 144 4499 Cell: 083 419 8905

Fax: 086 162 6222

E-Mail Address: gesan@envirolution.co.za

Mr Sicelo Jebe

Stakeholder Relation Manager
Myezo Environmental Management Services

Tel: 012 998 7642

Cell: 082 754 8100 / 078 005 5903

Fax: 012 998 7641

E-Mail Address: sicelo@myezo.co.za

Mrs. Perpetua Mokgobela Malebane

Managing Director Mokgobela Trading cc Tel: 011 985 1132

Cell: 072 575 6338